

Research Article

Open 🖯

The Effect of Drugs on Central Nervous System

Rehan Haider^{1*}, Asghar Mehdi², Geetha Kumari Das³, Zameer Ahmed⁴, Sambreen Zameer⁵

 ¹Riggs Pharmaceuticals, Department of Pharmacy, University of Karachi, Pakistan. ²Head of department of Pharmacology Fazaia Ruth Pfau Air University, Karachi, Pakistan. ³GD Pharmaceutical Inc OPJS University Rajasthan, India.
⁴Assistant Professor Dow University of Health Sciences Karachi, Pakistan. ⁵Associate Professor, Department of Pathology Dow University of Health Sciences, Karachi, Pakistan.

*Corresponding author: Rehan Haider.

Abstract

The demeanor of drugs in the main central nervous system (CNS) can have significant effects on intellect, function, and action. Psychoactive stuff, to a degree, drugs, and medications, can change neurotransmitter levels, receptor action, and overall CNS function, superior to miscellaneous physiologic and psychological belongings.

Drugs that take action in the CNS may be classified based on their device of operation. For example, few drugs concede the possibility of reinforcing the activity of neurotransmitters to a degree dopamine, serotonin, or norepinephrine, chiefly due to impressions of jubilation, raised alertness, or changes in color. Other drugs grant permission to restrict neurotransmitter reuptake or absorption, extending their effects on the intellect.

The impact of drugs on the CNS can change widely contingent upon determinants such as dosage, commonality, beneficial ness, and individual susceptibleness. Prolonged uncovering of certain substances can bring about fortitude, reliance, or a habit of activity as the brain adapts to the closeness of the drug and concedes the possibility of demanding bigger doses to gain the same belongings.

Furthermore, drugs pursuing the CNS can have both healing and injurious effects. While cures may be used to treat affecting animate nerve organs and insane environments, recreational drugs or misuse of medicine cures can have damaging results on intelligence function and mental energy.

In conclusion, drugs that take action in the main central nervous system can have deep effects on intellect, function, and nature. Understanding the methods by which these substances change CNS action is important for expanding cautious and effective situations, in addition to advancing knowledge of the potential risks that guide drug use.

Keywords: central nervous system (CNS); drugs; neurotransmitters; receptor project; psychoactive meanings; dopamine; serotonin; norepinephrine; euphoria; addiction; brain function; mental health; recreational drugs

Introduction

Drugs pursuing the main central nervous system (CNS)include in the in-the-center acting (primarily the central Nervous system Drugs opioid) analgesics, antagonistic-epileptics and antagonistic-Parkinson powers, as well as those for insane disorders. Drugs of plant inception are main entirely these fields, even though not usually for self-drug. They are more of ancient interest; for instance, the antipsychotic drug reserpine, private from rauwolfia species, transformed the situation of emotional disorder and allowed many cases to avoid medical care before the opening of the phenothiazines (in the way that chlorpromazine) and the fresher nonconforming antipsychotics (olanzapine and risperidone). Unfortunately, reserpine depletes neurotransmitter levels in the mind (it is secondhand as a pharmacological finish).in neuroscience accordingly) can cause severe concavity cancer. There are no added now valuable antipsychotics acquired from plants and they will not be marked here. Similarly, the valuable antagonisticepileptics are artificial, accompanying the attainable exception of the cannabinoids from Cannabis sativa, which are now under inspection. However, in milder, insane environments, Phytotherapy can be a useful support. The prevalence of insane strength questions, specifically depression and worry, in general is about individuals in six nations, and about 40% of the public with insane energy questions will have syndromes of two together anxiety and despair. Depression is more accepted in mothers than brothers; about one-half of mothers and individualquarter of brothers will experience concavity on some occasions. However, apart from in gentle cases, these disorders are not appropriate for self-situation, and medical projects should not. Sleep disturbances, in

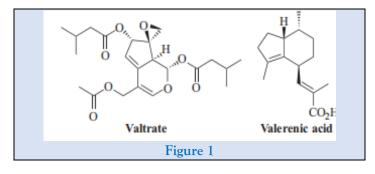
and it is currently involved in the growth of feelings

ISSN:2837-8032

the way that restlessness and, at first glance, birth are characteristic of depression and worry, even though they can still happen alone in terms of mental health questions. Around individual-after-second, women are thought to experience restlessness, and most do not inquire about treatment from a specialist. Phytotherapy has an act to play in helping to restore an orderly pattern of sleep. Valerian (Figure 1), e.g., has existed and encouraged as a means of lessening the manifestations of medicine to aid sleep removal. Migraine is an average disorder, but it may be debilitating. Opioid analgesics are used, and the artificial 5-HT1 (5-hydroxytryptamine) antagonists (sumatriptan, rizatriptan) are well active, even though they are not secondhand for the prophylaxis of headaches. Ergotamine is a powerful drug used as a desperate treatment for attacks of headaches. Feverfew is sometimes used to halt attacks and will be debated concisely. In cases of dementia and Alzheimer's disease, natural compounds have played a key role in their symptomatic treatment. Galantamine (from the snowdrop, Galanthus nivalis) and products of physostigmine (like rivastigmine) are clinically secondhand as cholinesterase inhibitors. Some plant extracts, to a degree, sage and rosemary, have akin but milder effects and are being examined for thought bettering. Ginkgo biloba has cognitionenhancing properties and can be used for mild forms of dementia.

Hypnotics and Sedatives

The dissimilarity between a sedative and mesmeric mainly a question of dosage. Plant brand used thus are not as effective as artificial drugs, but neither do they have many of the troubles.



However, as with synthetic hypnotics, these medicines are generally intended for short-term use.

HOPS, HUMULUS LUPULUS L. (HUMULI)LUPULI STROBULI)

Humulus lupulus (Cannabaceae), frequently referred to by Its allure, the coarse name of hops, has happened secondhand and is associated with restlessness, neuralgia, and temper. It is cultivated in various European nations, containing England, France, and Germany. The ones that plant used pharmaceutically are the female flower heads (famous as 'strobiles'). These are calm of overlap bracts, that surround the ovary. Hops have a characteristic odor.

Constituents

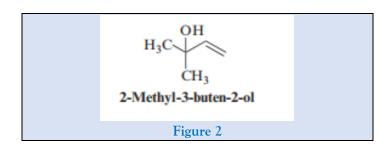
The main alive elements of hops are the sharp standard in the direction of the window coveringsticky substance. These involve the a-acid humulone and the b-acid lupulin, and their shame products, to a degree 2-methyl-3- button-2-ol (Fig. 17.2). Other elements involve flavonoids, chalcones, tannins, and explosive oils.

Therapeutic uses and feasible evidence

Modern drug uses of hops contain sleep disturbances and discontent. Sedative and hypno spasm projects have been recorded in vivo (rodent) for the extract of hops and for the sharp acid degradation amount of 2methyl-3-buten-2-ol. Clinical studies specify little evidence of the mesmeric belongings of hops likely together accompanying the herbaceous sedative, sleep-inducing valerian (Zanoli and Zavatti 2008) [1] Anti-bacterial and antifungal ventures have existed and documented artificial elements of hops. Hops are non-poisonous, as their use in beer would plan. Cheers.

LEMON BALM, MELISSA OFFICINALIS L. (MELISSA FOLIUM)

Melissa officinalis L. (syn. 'lotion' and 'sweet lotion',Lamiaceae) has been used as a rule for its sedative belongings, in addition to gastrointestinal disorders. The Drained leaves are the parts sold used pharmaceutically.



Constituents

The changeable lubricate of melissa holds numerous constituents, principally monoterpenes, specifically aldehydes (for example citronellal, geranial, and neral) and sesquiterpenes (for instance, b-caryophyllene). Flavonoids, containing quercetin, apigenin, kaempferol, and polyphenols (e.g., hydroxycinnamic acid derivatives) are again present in the spice. Melissa is filed in the Eur. Ph. states that the drug contains not inferior than 4.0% of total hydroxycinnamic derivatives, signified as rosmarinic acid, deliberate accompanying reference to the drained drug.

Therapeutic uses and accessible evidence Sedative and antispasmodic properties have been documented for melissa extracts utilizing in vivo studies (mice, rats). It is secondhand for fearful or dormant disorders and working gastrointestinal complaints. There has been no dispassionate inspection of sedative belongings of Melissa, which is unique in individuals accompanying dormant disorders. However, dispassionate tests have explored the belongings of Melissa together, accompanying additional herbal sedatives (e.g., valerian and hops), and support little evidence to support the sedative and mesmeric belongings of the aforementioned preparations. Anti hormonal belongings of consolation, for the most part anti thyroid, have been documented, and, currently, cholinergic exercise has happened erect for extracts utilizing human cerebral corti u.s. state container sheet homogenates. The dried dud balm is normally captured inside in the form of an herbaceous tea, at a measurement of 2-4 g, three periods of truth. Melissa extracts are still used topically in cases of Herpes simplex labialis resulting from HSV-1 contamination (visualize antagonistic infectives). Lemon consolation is regarded as non-poisonous. even though it should not be used to waste of the believed anti thyroid action. {Ulbricht et al., 2005}{2}.

KAVA, PIPER METHYSTICUM FORST. (PIPERIS METHYLIC RHIZOME)

Piper methysticum (Piperaceae), as known or named at another time or place (kava or kawa), has happened secondhand in the Pacific Islands. especially Fiji, for a great number of years. It is a small plant accompanying soul-formed leaves and dense, wood like roots and rhizomes, that are ground or bit to release the actives. These are before festered to create the ceremonial drink Kava, which induces a relaxed friendly state and is likely to visit luminaries (containing the Pope and the Queen of England). Kava is used medicinally for allure tranquilizing possessions and abundant additional different discontents. Recent security concerns have resulted in Kava output being withdrawn from purchase now (2011), but moves are in preparation to try to restore it into the EU (Sarris et al., 2011) [3].

Constituents

The main elements of kava are the kava lactones (as known or named at another time or place, kavapyrones), containing kavain, dihydrokavain, methysticin, yangonin, and desmethoxyyangonin. Therapeutic uses and convenient evidence In vitro, studies have earlier determined some contradictory dossier on receptor interplays of kava extract and private kavalactones. Current thinking Is it true that kavalactones potentiate the GABAA receptor? venture. Other receptor-binding studies have found no interaction between the pill and the sleep receptors. The efficiency of kava extracts in freeing worry is by means of data from various randomized, placebo-regulated, dispassionate troubles, e.g. an aqueous kava preparation, caused meaningful anxiety spasm and antidepressant endeavor and came into view evenly effective in cases place worry is followed by a cavity (Sarris and others, 2009) [4]. Overall, studies indicate reductions in tension after 4-12 weeks of treatment accompanying kava extracts at dosages equivalent to 60–240 mg of kavalactones dayto-day. Kava extracts are mainly well-indulged when secondhand at urged doses for limited periods. However, kava-persuaded liver harm has manifested in various cases worldwide, and it has been submitted that this is on account of unfit kind of Kava natural resources (Teschke and others) 2011) [5]. There can still be a pharmaco genomic component to the toxicity (Sarris and others 2011) and assessment of the new part of kava is difficult by additional determinants, containing accompanying drugs connected accompanying liver toxicity and intoxication. There is circumstantial evidence for the functions of poisonous metabolites, restriction of cyclooxygenase (COX) enzymes, and exhaustion of glutathione, and pharmacology liver gnomic belongings are likely, specifically for cytochrome P450 genes. Experimental and dispassionate cases of HEPA toxicity show evidence of hepatitis, but the question remains whether this redness is caused by parts of kava straightforwardly or is on account of unhappy stream belongings (Zhang and others 2011) [6]. A current study in hepatocytes have proved that kavain has the littlest cyto toxicity and methysticin has moderate aggregation and helpless toxicity, whereas yangonin presented obvious toxicity (Tang and others, 2011) [7].

PASSIONFLOWER, PASSIFLORA INCARNATE L. (PASSIFLORA HERBA)

Passionflower (Passiflora incarnata L., Passifloraceae) is too popular for one course named Adoration Creeper, Maypop, and so forth. The plant is a climbing creeper.owned by South America, expected time still developed widely in the USA and India. The drained verdant flying parts that normally contain the flowers and crops are secondhand pharmaceutically. The flower shows the ridiculous distinctive shape of a cross and gives the name love (that refers to Christian implications, alternatively.) idealistic). There are abundant curling cirruses and the leaves are threelobed. The active elements the destitute still existed and were definitely settled. The tasty passion product is from P. edulis.

Constituents

The live elements are not known, but the flaws are the concept expected, specifically chrysin and connected These involve compounds. schaftoside, isoschaftoside, orientin, homo orientin, vitexin, isovitexin, kaempferol, luteolin, quercetin, rutin, saponaretin, and saponarin. Alkaloids of the Harman types are present in depressed amounts (the presence of harmine, harmaline, harmol, and harmalol). has been argued) in addition to b-carbolines. P. edulis holds similar types of compounds and cycloartane triterpenoids to a degree, the cyclopassifloic acids and cyclopassiflosides. Passionflower is contained than 1.5% of total flavonoids, meant as vitexin, assayed by a colorimetric procedure.

Therapeutic uses and available evidence

The real medicinal uses of love flower contain situations of restlessness, nervousness, and anxiety. heart attack and neuralgia. Modern pharmaceutical uses involve fearful discontent and restlessness due to physical or mental pressure, and, particularly based on the THMPD, for the short-lived remedy of manifestations associated with accompanying stress and gentle worry. Animal studies (rodent, rats) have documented CNS-sedative belongings or reductions in action for liquid ethanolic extracts of excitement flower and for the elements maltol and ethylmaltol. Anxiolytic projects have been reported in rodents (Sampath). and others 2010) [8] and the timbre of the GABA method is famous expected involved (Appel and others 2010, Elsas and others2010) [9,10]. Sedative belongings are ascribed, not completely incompletely to the flavonoid, specifically chrysin, content. There are few clinical studies of Passiflora; nevertheless, a preliminary double-blind randomized trial utilizing 36 victims accompanying statement

tension presented the extract to be as active as oxazepam, but accompanying a lower occurrence of deterioration in task depiction. It has been favored as a secondary healing for drug retraction manifestations (for review, Miyasaka) and others (2007) [11]. Generally, Passiflora is well tolerated accompanying few aftereffects; nevertheless, private responses including disease in the stomach and tachycardia in individual cases, and vasculitis in another, as stated.

Valeriana OFFICINALIS L. (VALERIANAE RADIX)

Valeriana officinalis (Valerianaceae), usually famous as valerian, all-cure, and many other vernaculars. The (low) names are the ultimate well-documented list of all curative plants, specifically in northern Europe. It is an edible part of the plant, reaching about 1 m in altitude and is refined in many European nations, in addition to Japan and North America. Valerian has a long history of established use. Historically, it was secondhand in the treatment of environments in evolving fearful temper, to a degree overwrought states and hypochondriasis, in addition to insomnia. The parts used pharmaceutically are the root, rhizomes, and stolons, which are creamy muted silver in color to pale pale dark The rhizomes grant permission to be up to 50 mm long and 30 mm in width, inasmuch as the ancestries can be about 100 mm long and 1-3 mm in width. Valerian root has a characteristic smell, that is regularly characterized as bad.

Constituents

The main components of valerian are the explosive lubricate and the iridoid valepotriate elements. The volaslab lubricate holds monoterpenes and sesquiterpenes. to а degree, b-bisabolene, caryophyllene, valeranone, valerianol, valerenol, valerenal, valeric acid, and derivatives (Figure. 1). The compounds valepotriate involve calcitrate. didrovaltrate, and isovalerate. The valepotriates effortlessly rot in the depository and convert to form chiefly ballerina and homobaldrinal, that is also doubtful. Valerian holds likewise alkaloids, containing valerian in and valerine, and amino acids to a degree: arginine, g-aminobutyric acid (GABA), glutamine, and tyrosine. Valerian root is filed in the Eur. Ph. requires that it holds no inferior 5 ml/kg changeable lubricate for all drugs, and not inferior 3 ml/kg for the cut drug, calculated with the accompanying citation to the drained drug. It bears more weight, not less than 0.17% of sesquiterpene acids, meant as valeric acid.

Therapeutic uses and available evidence

In Europe, valerian and alluring miscellaneous arrangements (tablets, tinctures) have existed and are certified for the temporary relaxation of manifestations of mild worry and to aid sleep and are mainly established for usual use. The sedative properties of valerian root are well recorded. In vivo, studies (in rodents) have demonstrated CNS-sedative endeavors for the changeable lubricate, the valepotriates, and the valepotriate depravity production. The sedative properties of valerian root are expected on account of the projects of these various parts, specifically valerenal and valerenic acid (elements of the volatile lubricate) and the valley potriate compounds. Therefore, the sketch of these elements and their concentrations in a distinguishing the valerian arrangement will decide its exercise. Biochemical studies have designated those parts of specifically valerenic acid, valerian, concede possibility leads to raised concentrations of the inhibitory neurotransmitter GABA in the intelligence by restricting allure absorption, preventing rude answers, and/or or by inducing GABA release. Increased GABA concentrations are diminished CNS exercise, that can, not completely, explain Valerian's sedative action. It is turbid either valerian root extracts have properties based on the binding of benzodiazepines to receptors. Modern curative uses for valerian root arrangements are for insomnia, stress, and tension. Clinical tests have proven the effects of valerian arrangements on emotional (such as sleep value) and objective (like sleep structure), sleep limits, and measures of stress. Some, but not all, of these studies supply evidence to support the usual uses of valerian. Several arrangements hold valerian roots together accompanying added herbs believed to have mesmeric and/ or sedative belongings, in the way that hops (Humulus lupulus) and Melissa (Melissa officinalis) (Salter and Brownie 2010) [12]. It is urged that Valerian arrangements bear not surrender for up to 2 hours before forceful an automobile or operating machinery; too, the effect of valerian readiness grant permission be embellished by intoxicating devouring. There are isolated reports of hepatotoxicity guiding valerian-holding output, even though the origin has not been settled.

ANTIDEPRESSANTS ST. JOHN'S WORT, HYPERICUM PERFORATUM L. (HYPERICI HERBA)

St John's wort (Hypericaceae) has experiences of medicinal use, specifically as a 'nerve medicine' and in the situation of anxious disorders. It is usually used and to treat gentle and moderate forms of the cavity and is recorded in the UK for the situation of 'marginally reduced condition and temperate worry'. It is a pungent perpetual plant owned by Europe and Asia. The name St John's wort concedes the possibility that stood as the flowers bloom in late June. around St John's epoch (24 June). Herbal output holding St John's wort has existed between the top-business and herbal readiness in grown nations in the current age. The drained spice (existing primarily in the flowering tops, containing leaves, unopened buds, and flowers) is the part used pharmaceutically.

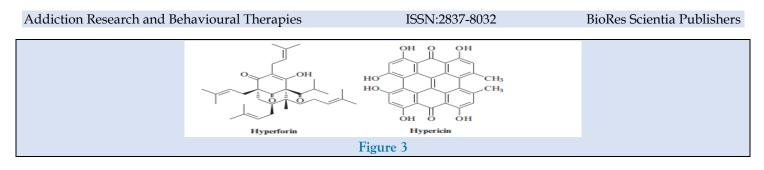
Constituents

St John's wort holds an order of naphthodian thrones that contain hypericin and pseudo hypericin, and the prenylated phloroglucinols, specific as hyperforin and ad hyperforin. Initially, hypericin was thought out and expected as the antidepressant constituent of St John's wort, even though evidence immediately arose that hyperforin (Figure 3) is more a main constituent necessary for the antidepressant project. Further research should to determine that different element influence the antidepressant effect. The Eur. Ph. states that the drug concedes possibility hold not inferior 0.08% of total hypericin, meant as hypericin, planned accompanying remark to the drained drug. Most production holdings standardized extracts of St John's wort are still patterned on hypericin content, as hyperforin is somewhat doubtful. St John's wort still holds different biologically alive elements, to a degree flavonoids. The leaves and flowers again hold an essential lubricant, of which the big parts are bcaryophyllene, caryophyllene group of chemical elements spathe legal, tetradecane, viridiflorol, a- and b-pinene, and a- and b-selinene.

Therapeutic uses and available evidence

The exact machine of operation for the antidepressant effect of St. John's wort is obscure.

Results



Submitted that St John's wort extracts prevent the synaptosomal rude answer of the neurotransmitters, serotonin (5-hydroxytryptamine, 5-HT), dopamine and noradrenaline (norepinephrine) and GABA. Studies involving limited numbers of athletic male comes forward and has marked that St John's wort extracts may have dopaminergic endeavor and belongings to cortisol, which grants permission to influence concentrations of certain neurotransmitters. Previous in vitro Studies have submitted that St John's Wort is shy monoamine oxidase, even though different studies failed to prove this. Experimental studies including animal models of despair specify supporting evidence for the antidepressant belongings of St John's Evidence from randomized, regulated tests signifies those arrangements of St John's wort extracts are more effective than placebo, and are barely as direct as common antidepressants, in the situation of mild to moderate cavity (Linde 2009, Nahrstedt 2010, and Butterweck 2010) [13,14]. Generally, any week's situation is required before obvious bettering is visualized.

St. John's Wort is not urged for the treatment of major despair. Standardized extracts of St John's wort are generally well allowed when used at urging doses for up to 12 weeks. Adverse effects stated are regularly gentle and contain gastrointestinal symptoms, giddiness, disorientation exhaustion, and, exceptionally, photosensitivity (due to the hypericin content). However, dispassionate tests of St John's wort desire a more favorable temporary security profile than a few common antidepressants. Concern has happened bred over interactions in the middle from two points, St John's wort readiness and sure recommended medicines, containing anticonvulsants, cyclosporin, digoxin, HIV protease inhibitors, oral contraceptives, discriminating serotonin reuptake inhibitors, theophylline, triptans, and warfarin. Patients attracted to these cures should stop taking St John's wort and inquire about healing recommendations (except in the case of spoken contraceptives) as shot adjustment of the prescribed cures worried grant permission be necessary. St.

John's wort cannot be used all the while preg intermittently moves and lactates.

Stimulants

CNS stimulants are immediately exceptionally effective therapeutically, other than hot beverages made from the beans of a tree, even though they are important in situations of barbiturate poisoning (like picrotoxin) or as a medicine (strychnine). Cola crazy, overenthusiastic person extract is secondhand in many herbaceous tonics and, of course, in the everpresent carbonated beverage of the unchanging name. Guarana is an ingredient of a few 'strength' drinks and healthy' digestive output. Both carbonated beverage seeds of fruit, vegetables, and Guarana holds hot beverages made from the beans of a tree as its living constituent. Cocaine is more beneficial medicinally as a local anaesthetic set as a guide, but allure use as a related sports drug is an increasing question during the whole of the experience.

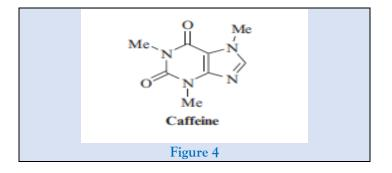
Caffeine

Caffeine is a methylxanthine derivative of tea. caffeine, and burnished color (Fig. 17.4). It is a gentle impetus. and amounts to many anesthetic arrangements to embellish activity, even though skill is not controlled footing for this practice. High doses concede the possibility of bringing about restlessness and an impression of tension, which can induce retraction conditions in harsh cases.

COLA NUT, COLA SPP. (COLAE SEMEN)

Cola, or a crazy, overenthusiastic person [Colanitida (Vent.) Schott et al., Cola acuminata (Beauv.) Schott et Endl., Sterculia ceael, is owned by West Africa and widely cultivated in the jungles, specifically in Nigeria, Brazil, and Indonesia. The seed is in the direction of exchange as the drained, overweight cotyledons outside the testa. They are wine-dark in color, rounded faithful, and flattened on the other, until 5 cm long and about 2.5 cm in width. The cotyledons of C. acuminata are generally tinier and detached into 4 or 6 sections. Cola holds the xanthine derivative of a hot beverage made from beans of a tree (Figure 4), accompanying traces of theobromine and theophylline. Tannins and phenolics, including

catechin, epicatechin, kaolin, Holstein, kaolin, and amines, containing dimethylamine, methylamine, ethylamine, and isopentylamine, are further present together accompanying thiamine and different B vitamins.



Caffeine is a temperate impetus and has diuretic possessions; carbonated beverage extracts are further harsh and antagonistic diarrhea on account of the tannin content. Cola extracts are a piece of many tonics for cavity and exhaustion, and to provoke longing. Cola extract is reliable, other than some belongings on account of extreme doses of a hot beverage made from the beans of a tree.

GUARANA, PAULLINIA CUPANA KUNTH. EX H. B. K

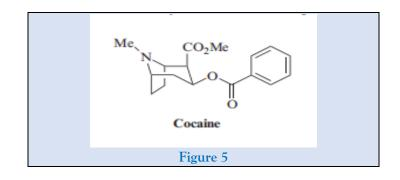
Guarana (Sapindaceae) is a climbing plant inborn to the Amazonian jungle. The children are grounded to glue and secondhand in grain bars, or culled and created into a drug drink. The belongings are analogous to those of carbonated beverages. The main active constituent is a hot beverage made from the beans of a tree that was heretofore popular as guaranine with added methyl xanthines. It further holds tannins.

Cocaine

Cocaine (Figure 5) is a tropane alkaloid gleaned from the leaf of coca [Erythroxylum coca Lam. And [E. novogranatense (Morris) Hieron, Erythroxylaceae]. These are bushes increasing at extreme altitudes in the South-American Andes. The leaf is still bitten by the local society (in addition to gooey material that hardens to assist buccal assimilation), in consideration of lessening the syndromes of altitude disease and fatigue. Cocaine is exceptionally used medicinally, except as a local sleep-inducing or numbing drug in eye surgery, but is immediately a big illegal drug trustworthy for many energy questions and befriended misdemeanor. The supply and use of narcotics are rigidly controlled private nations.

Analgesics

Two types of analgesics are consistently acknowledged: those that act by way of the CNS (the opioids) and will be argued concisely present; the nondrug and non-steroidal anti-inflammatory drugs, that contain anesthetic, It is very universal for two-together types to be used in combination, for instance, anesthetic accompanying narcotic. Opioid analgesics and their derivatives have never been surpassed as painkillers in effectiveness. or patient reputation regardless of their disadvantages. They are obtained from the opium poppy (Papaver). somniferum) and the most important are still the alkaloids morphine and codeine. Numerous derivatives such oxycodone, dihydro codeine, fentanyl, Buprenorphine and etorphine have been developed which have different therapeutic and pharmacokinetic profiles or can be administered via a different route (buccal tablets, such as those containing buprenorphine, or transdermal patches, such as those with fentanyl). The pharmacology of opiates is covered in depth in many textbooks and these should be referred to for further information.



OPIUM, PAPAVER SOMNIFERUM L. (OPII CRUDUM; OPII PULVATUS) NORMATUS)

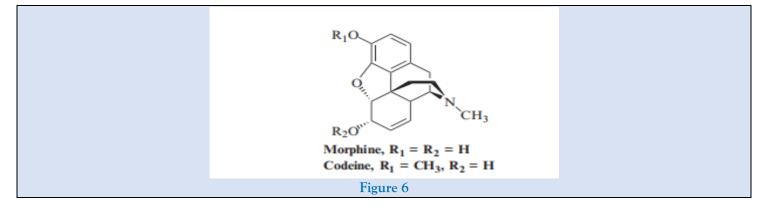
The narcotic (Papaver somniferum, Papavera ceae) is an annual namely owned by Asia but is cultivated widely for food (the source and beginning to lubricate), for curative purposes and as a flower decoration. It has been secondhand for a long time as a painkiller, sedative, cough suppressant, and antidiarrhoeal, and its appearance in old healing texts, myths, and histories. The flowers change in color from silvery to blushing lilac but are commonly pale violet with a plum base spot. The capsules are subspherical. concave situated above, accompanying the scattering shame in the center; below that are the valves through which the children are scattered. The sources are limited. greyish, and sort-formed. The covering, which displays from tinted the inexperienced capsule when scored, dries to form a darkest-colored dawdle sticky substance that is famous

ISSN:2837-8032

as a narcotic. For pharmaceutical use, it may act to form an 'inclined narcotic', but narcotic or all-dried capsules (famous as 'narcotic hay') are immediately used commercially to extract the alkaloids. The supply and use of these brands are strictly controlled by private nations. Poppy children are used in happening

Constituents

Alkaloids represent about 10% of the drained, tinted covering. The main alkaloid is anesthetic (Figure 6), accompanying narcotic and the baine, and lesser amounts of very many possible choices containing narceine, narcotine, father verine, salutaridine, grapevine, and sanguinarine. Therapeutic uses and vacant evidence Opium has forceful narcotic and pain-relieving features. The total alkaloidal extract is known as 'papaverine tum' and is secondhand for the pre-functioning-induced absence of feeling immediately. accompanying the narcotine detached due to allure stated genotoxicity). Morphine is a very forceful anodyne, used for harsh pain in the short term (such as sort gem), or for terminal sickness, and is the offset material for the result of diamorphine (heroin). Codeine is less effective than opiates, even though it is a very useful anesthetic for moderate to harsh pain. instance, migraine, dental. and gynecological pain. All opioid analgesics have aftereffects, that contain revulsion, muscle spasms, and lethargy; they cause respiratory cavities and have a potential for dependence, that changes in accordance with their ability to induce joy. A retraction syndrome is low-later unlawful use (particularly with smack), but less of a question accompanying healing use.



Migraine

The etiology of headaches is not completely known and Different drugs are used in this situation. The analog incites noticed above (particularly narcotics) may be used to help an attack, even though their volume to encourage nausea can cause questions, and anesthetic can cause stomach discomfort. The more recent artificial drugs sumatriptan, naratriptan, and so forth are well effective in severe attacks, and bblockers and pizotifen captured commonly are used to avoid recurrences. If all different forsakes, ergotamine can be secondhand in limited doses for severe attacks. There is however, individual spice that has existed examined as a preventative, and this is feverfew.

Ergotamine

Ergotamine is an alkaloid culled from ergot (Claviceps purpurea), a parasitic gelled waste that evolves on cereals, consistently booze. It may be used to treat harsh headaches that cannot be reserved with additional drugs, but it can cause harsh unfavorable responses and skilled are limits concerning the maximum every day and weekly doses. It is not acceptable for offspring.

FEVERFEW, TANACETUM PARTHENIUM (L) SCHULTZ BIP. (TANACETI PARTHENIUM) HERBA)

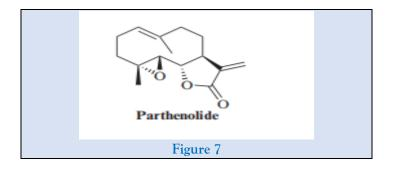
Feverfew [syn. Chrysanthemum parthenium (L.)]Bernh., Asteraceae] is an enduring spice arriving 60 cm, accompanying a fluffy, erect stem. It has existed as a common garden plant for many points in time and was in the direction of farmers' flowers during the whole of Europe.

It is still a well-known curative plant in many parts of the realm, to treat rheumatism and menstrual problems. The occurring in the air parts is used. The leaves are creamy-green, alternate, followed, oval, and pinnately detached, accompanying a complete or crenate border. The flowers, which perform from June to August, are honest to about 2 cm in width and organized in corymbs of 30 heads, accompanying silvery beam florets, yellow disc florets, and fluffy involucral bracts.

ISSN:2837-8032

Constituents

The sesquiterpene lactones are essential for natural exercise, the big one being parthenolide (Figure 7), accompanying many possible choices reported from the variety (for instance, santamarine). It again holds narrow amounts of essential lubricate (0.02–0.07%), accompanying a-pinene and descendants, camphor, and others.



Therapeutic uses and available evidence

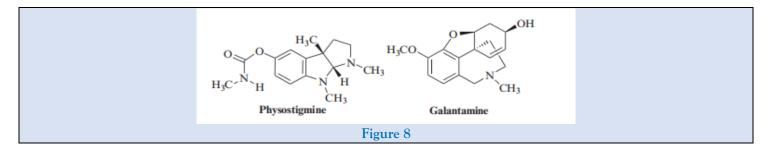
The main use of feverfew contemporary is as a protective and situation for headaches. The new leaves can be bitten, commonly accompanying other cookings to disguise the nauseous taste, or a patterned extract captured routinely to block headache attacks.

Although few dispassionate

studies have proved productiveness, a possible choice for the destitute, further work is wanted to label that extract can solve (Pittler and Ernst, 2004) [15]. Feverfew extracts restrict the discharge of serotonin granules from platelet and proteins from polymorphonuclear leukocvtes Since (PMNs). serotonin is involved in the etiology of migraine and PMN discharge is raised in rheumatoid arthritis; these verdicts idea the use of feverfew in these environments. Parthenolide is thought-out and expected to main alive constituent. It is the forceful prevention of NF-kB. The sesquiterpene lactones as a class have an effect on a lot of different marks, including the restriction of prostaglandin results and arachidonic acid release. This discloses the antiplate allow and antifebrile conduct to some extent, but really feverfew extract accompanying the parthenolide detached too has antiinflammatory action (Sur and others 2009) [16]. Feverfew grant permission produces reactions to a degree of dermatitis and irritation or secretion of a sore of the backtalk. Also, contact rash has happened, defined, particularly by peasants' management material from this class, caused apiece uncovering of the allergenic sesquiterpene lactones.

Drugs Used for Cognitive Enhancement and in Dementia

There are few productive situations for improving the quality of metal. particularly in senility. Acetylcholinestrase-restricting drugs are applicable to treat Alzheimer's affliction accompanying variable points of accomplishment. Rivastigmine is an erratic, non-competing prevention of acetyl cholinesterase. It is a wheeled vehicle for hauling an artificial derivative of physostigmine, an alkaloid about the Calabar bean (Physostigma venenosum), a very harmful plant born in West Africa. Galantamine (1/4 galanga mine), an alkaloid elicited from the snowdrop (Galanthus nivalis) was popularized in 2001 (Figure 8, {Heinrich and Teoh 2004) [17]. These drugs perform to hinder the progress of the disease for a range, but do not cure it and have side belongings, making the ruling class improper in many cases.



GINKGO, GINKGO BILOBA L. (GINKGO FOLIUM)

Ginkgo, the maidenhair wood (Ginkgoaceae), is an old 'relic' sapling indigenous to China and Japan and refined abroad. It is very strong and is believed to be the only variety to have endured a basic discharge. The leaves have no covering and bilobed, each flap being three-cornered accompanying fan-like, supporting eminent, scatter veins. The leaves are secondhand medicin colleague and the products are eroded.

Constituents

Ginkgo contains two important classes of activities, two together of that enhance the project: ginkgolides

A, B and C, and bilobalide, which are diterpene lactones; and the biflavone glycosides in the way that ginkgetin, isoginkgetin, and bilobetin (Figure 9). Ginkgolic acids are present in the product but usually only in very minor amounts in the leaf.

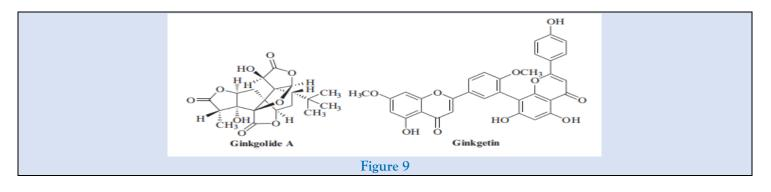
Therapeutic uses and feasible evidence

The most common use of ginkgo is to search out weak or hamper thought degeneration, on account of growing and milder forms of senility, containing the early stages of Alzheimer's disease (for instance, Ihl

ISSN:2837-8032

BioRes Scientia Publishers

and others, 2010) [18]. It's augmentation of intelligent processes is thinking expected by reconstructing ancestry distribution to the intelligence and more on account of its antiinflammatory and antioxidant belongings. Many dispassionate studies have been carried out (not all of the excellence), and the extract has existed and proved to increase the mental inactive enlists and advanced in-age patients place this was injured. (Weinmann and others2010) [19].



The effects on the CNS are not yet well delineated but involve belongings on neurotransmitter uptake, and neurotransmitter receptor changes all the while deteriorating, using one's brain ischemia and neuronal injury Inhibition of a nitric group of chemical elements grants permission to play a part. The common measure of ginkgo (patterned) extracts is 120– 240 mg often. Ginkgo has been said to cause rash and gastrointestinal disturbances in abundant doses, even though rarely. Allergic responses in sensitive things are more inclined to develop ingestion of the fruits on account of the ginkgolide acids that are commonly missing from leaf extracts and ginkgo products, or present only in very narrow amounts.

Research Method

The study complicated an approximate analysis of the effects of four classes of CNS drugs on insane disorders: opioid analgesics, antiepileptic drugs, antiparkinsonian powers, and psychiatric cures. A sample of 100 victims analyzed accompanying different insane disorders was inducted and detached into four groups, each receiving one of the drug classes. The contents of the drugs were evaluated using patterned insane grade scales, patient self-report measures, and clinical notes. The dossier was resolved utilizing statistical means, containing ANOVA and U.S. city-square tests.

Results

The results revealed meaningful improvements in insanity symptoms across all four drug classes. Opioid analgesics efficiently relieved pain-accompanying symptoms in victims accompanying comorbid insane disorders, leading to improved overall functioning. Antiepileptic drugs explained efficiency in lowering seizure endeavor and steadying aura in patients accompanying muscle spasms and comorbid aura disorders. Anti parkinsonian powers effectively governed engine syndromes, improved features of existence in victims with Parkinson's disease, and joined insane syndromes. Psychiatric medications, containing antidepressants, antipsychotics, and anxiolytics, presented meaningful reductions in depressing, psychotic, and worry manifestations, individually.

Discussion

The findings concerning this study climax the influence of CNS drugs in managing insane disorders. The various drug classes target specific neurotransmitter orders and pathways involved in the pathophysiology of these disorders. Opioid analgesics take action on the opioid receptors, providing pain relief and indirectly reconstructing insane fitness. Antiepileptic drugs modulate neuronal temper and maintain desire through their effects on ion channels

ISSN:2837-8032

and neurotransmitters. Anti parkinsonian powers generally target dopamine receptors, improving engine syndromes and other insane manifestations. Psychiatric cures take action on miscellaneous neurotransmitter systems, replacing the balance of chemical compounds involved in mental disorders.

Conclusion

In conclusion, this study explains the efficiency of CNS drugs in treating mental disorders across various drug classes. These cures support the declaration by removing blame symptoms, developing overall functioning, and improving the characteristics of life for inmates. However, it is owned by deeming individual patient characteristics, potential reactions, and drug interplays when prescribing CNS drugs. Further research is wanted to explore enduring effects, develop situational strategies, and expand novel CNS drugs with upgraded efficacy and safety profile

Declarations

Acknowledgment

The completion of this research project would not have been possible without the contributions and support of many individuals and organizations. We are deeply grateful to all those who played a role in the success of this project We would also like to thank My Mentor [. Naweed Imam Syed Prof. Department of Cell Biology at the University of Calgary and Dr. Sadaf Ahmed Psychophysiology Lab University of Karachi for their invaluable input and support throughout the research. Their insights and expertise were instrumental in shaping the direction of this project

Declaration of Interest

I at this moment declare that :

I have no pecuniary or other personal interest, direct or indirect, in any matter that raises or may raise a conflict with my duties as a manager of my office Management

Conflicts of Interest

The authors declare that they have no conflicts of interest.

Financial support and sponsorship

No Funding was received to assist with the preparation of this manuscript

References

- Zanoli, P., and Zavatti, M. (2008). Pharmacognostic and pharmacological sketch of Humulus lupulus L. J. Ethnopharmacol, 116:383-396
- Ulbricht, C., Brendler, T., Gruenwald, J., and others. (2005). Lemon lotion (Melissa officinalis L.): an evidence-located, orderly review of the Natural Standard Research Collaboration. *J. Herb. Pharmacotherapy*, 5:71-114.
- 3. Sarris, J., Teschke, R., Stough, C., Scholey, A., Schweitzer, I. (2011). Re-inauguration of Kava (Piper methysticum) to the EU: is skilled a habit forward? *Planta Med*, 77:107-710.
- 4. Sarris, J., Kavanagh, D.J., Byrne, G., Bone, K.M., Adams, J., and Deed, G., (2009). The Kava Anxiety Depression Spectrum Study (KADSS): a randomized, fake pill-regulated crossover trial utilizing a liquid extract of Piper methysticum. *Psychopharmacology* (*Berl*), 205:399-407.
- Teschke R, Sarris J, Lebot V. (2011). Kava hepatotoxicity revisited: A six-point approach for new kava standardization. *Phytomedicine*, 18:96-103
- 6. Zhang LY, Rowe A, Ramzan I. (2011). Does redness imitate Kava hepatotoxicity? *Phytother Res*, 25:629-630.
- Tang J, Tang J, Dunlop RA, Rowe A, Rodgers KJ, Ramzan I. (2011). Kavalactones Yangonin and methysticin induce the apoptosis of cruel hepatocytes (HepG2) artificially. *Phytother Res*, 25:417-423.
- Sampath C, Holbik M, Krenn L, Butterweck V. (2010). Anxiolytic belongings of parts acquired from Passiflora incarnata L. in the exalted plus maze in rodent. *Phytother Res.*
- 9. Appel K, Rose T, Fiebich B, Kammler T, Hoffmann C, Weiss G. (2010). Modulation of the g-aminobutyric acid (GABA) whole by Passiflora incarnata L. *Phytother Res*.
- 10. Elsas SM, Rossi DJ, Raber J, et al. Passiflora incarnata L. (Passionflower) extracts elicit GABA currents in hippocampal neurons artificially and exhibit anxiogenic and anticonvulsant effects in vivo with a variable accompanying distillation arrangement. *Phytomedicine*, 17:940-949
- 11. Miyasaka LS, Atallah AN, Soares BG. (2007). Passiflora for anxiety disorder. Cochrane *Database Syst Rev*, 24:CD004518.
- 12. Salter S, Brownie S. (2010). Treating fundamental restlessness—the fertility of valerian and hops. Aust Fam Physician, 39:433-437.

- 13. Linde K. St. (2009). John's Wort: A Survey. Forsch Komplementarme, 16:146-155
- Nahrstedt A., Butterweck V. (2010). Lessons learned from the pungent healing brand: the model of St. John's Wort (standing). J Nat Prod, 73:1015-1021.
- 15. Pittler MH, Ernst E. (2004). Feverfew for excluding difficulty. Cochrane Database Syst Rev, 1:CD002286.
- Sur R, Martin K, Liebel F, Lyte P, Shapiro S, and Southall M. (2009). Natural Ingredients in Atopic Dermatitis and Other Inflammatory Skin Disease. *Journal of Drug in Dermatology.*
- 17. Heinrich, M., & Lee Teoh, H. L. (2004). Galanthamine from Snowdrop: the tumor of a

current drug against Alzheimer's disease from local Caucasian news. *Journal of Ethnopharmacology*, 92:147-162.

- 18. Ihl, R., Bachinskaya, N., Korczyn, A. D., & possible choices. (2010). Efficacy and safety of a late-regular expression of Ginkgo biloba extract EGb 761 in dotage following neuropsychiatric appearance: a randomized, controlled trial. *International Journal of Geriatric Psychiatry.*
- Weinmann, S., Roll, S., Schwarzbach, C., Vauth, C., & Willich, S. N. (2010). Effects of Ginkgo biloba in dotage: methodical review and metainterpretation. BMC Geriatrics, 10:14.

Cite this article: Haider R, Mehdi A, Das G K, Ahmed Z, Zameer S. (2024). The Effect of Drugs on Central Nervous System. Addiction Research and Behavioural Therapies, BRS Publishers. 3(3):1-12. DOI: 10.59657/2837-8032.brs.24.031

Copyright: © 2024 Rehan Haider, this is an open-access article distributed under the terms of the Creative Commons Attribution License, which permits unrestricted use, distribution, and reproduction in any medium, provided the original author and source are credited.

Article History: Received: September 18, 2024 | Accepted: October 31, 2024 | Published: November 13, 2024